Weekly Update of COVID-19 Infections



Data exhibited here is only the figures related to Chiba residents announced by Chiba Municipal Government.

As of Apr. 7

1 La	test weekly statistics (with comparison to the previous week) Mar. 30 to Apr. 5	Municipal Data		
(1)	Number of newly infected patients (weekly average 2,696 patients ÷ 7 days)	385.1 (+59.5)		
(2)	Number of newly infected patients (weekly total per 100,000 population)	274.2 (+42.4)		
(3)	Positive rate (weekly average) Mar. 28 to Apr. 3 💥	50.5% (+8.7 points)		

*Positive rate shown above is preliminary, and subject to change later.

2 Burden on the Medical Infrastructure (with comparison to the previous week)

(1)	Number of hospitalized patients in Chiba City	As of Apr. 5	79 (+7)		
(2)	Current number of patients in medical treatment (serious: 1, moderate/mild: 3,351) As of Apr. 5	Number of People	3,352 (+453)		
		Per 100,000 people	340.9 (+46.0)		

Note 1) The population of Chiba City is 983,211. (As of Apr. 1, 2021)

Note 2) Above statistics except for 1(1) and 2(1) complies with the definition of the Government of Japan.

Refe	rence 🔭 Latest weekly statistics in Chiba Prefecture	* Prefectural Data
(1)	Classification of infection level (**) As of A	pr. 5 Level 2
(2)	Rate of occupancy of hospital beds reserved for patients in Chiba Prefecture (with comparison to the previous week) As of A	pr. 5 26.2% (-3.5 points)
(3)	Rate of occupancy of hospital beds reserved for serious patients in Chiba Prefe (with comparison to the previous week) As of A	

^{**} This is the degree of the infection severity and shortage of medical care capacity in Chiba Prefecture as evaluated by the criteria set by the prefecture.

Level 2: The condition in which the number of new infections is trending upwards and there is an increasing load on medical care for COVID-19 infections and for general medical care, however, adequate medical treatment to those in need is made possible by (Chiba Prefecture website) continually increasing the number of available hospital beds.

Please refer to the Chiba Prefecture website for information on the above items, medical infrastructure in the prefecture, and criteria for infection evaluation.



Information about COVID-19 Vaccination (Apr. 7)



Information concerning our COVID-19 vaccination system for the third booster dose

1. Vaccination Venues (common to age 18 & over)

- (1) Individual vaccinations: approx. 370 venues.
- (2) Mass vaccinations: The schedule shown below is only for April. Those for May and beyond will be announced separately.

Venue	ning Hou	r	Vaccine				
	opening riour			~Apr.15		Apr.16 \sim	
	Mon-Fri	18:00~21:00		Pfizer			
Chiba Chuo Community Center 6F	Sun.	9:00~17:00				l I	
Hanamigawa Health & Welfare C . 2F	Sat/Sun	10:00~17:00		Moderna		Pfizer	
ICOAS Chishirodai 2F	Everyday	10:30~18:30					
Venue		Opening Hour				Vaccine	
AEON MALL Makuhari New City Grand	4 days a	week	10.00 10.00				
Mall 3F, AEON Hall	Mon. & Fr	i Sun. 10:30		0~19:30			
Soga Community Center 4F	4 days a week Thu Sun.		10:00~19:00			Moderna	
ONE'S Mall 3F (temporary)	3 days a week Fri Sun.		10:30~19:30				

XVaccination without prior reservation: Bring voucher, pre-screening questionnaire and ID to the venue. For details, contact the call center. ICOAS Chisihirodai everyday:14:00 to 17:30 till Apr.15 ONE'S Mall 3 days a week (Fri. – Sun.): 14:30 to 18:30

ONE'S Mall 3 days a week (Fri. – Sun.): 14:30 to 18:30 Soga C.C. 4 days a week (Thu. – Sun.): 14:00 to 18:00

2. Vouchers Mailing Schedule(common to age 18 & over)

Expected mailing date	Time of 2nd dose	Expected mailing date	Time of 2nd dose
Apr. 12, Tue	Oct. 16 to 31, 2021 (X1)	Jun. 21, Tue.	Jan. 2022
Apr. 19, Tue	Nov. 2021	Jul. 19, Tue.	Feb. 2022
May 24, Tue	Dec. 2021	Aug. 23, Tue.	Mar. 2022

X1 Only for those age 64 and under (already mailed to those age 65 and over on Mar. 22)

[Reservation method ** same for everyone older than 12]

3. Vaccination for people aged 12 to 17

- (1) Vaccination start date: April 16, 2022 (Sat.)
 - *"Family doctor slots," which are reservation slots managed by individual medical institutions, may start earlier.
- (2) Type of vaccine: Pfizer
 - %The type of vaccine for people aged 12 to 17 is only Pfizer at present.
- (3) Vaccination voucher mailing schedule

Time of 2nd dose	Exp. mailing date	Time of 2nd dose	Exp. mailing date	Time of 2nd dose	Exp. mailing date
Until Oct. 2021	Apr. 12, Tue.	Dec. 2021	May 24, Tue.	Feb. 2022	Jul. 19, Tue.
Nov. 2021	Apr. 19, Tue.	Jan. 2022	Jun. 21, Tue.	Mar. 2022	Aug. 23, Tue.

- (4) Vaccination venues
- ①Individual medical institutions: the institutions that offer Pfizer vaccine in the city.
- ②Mass vaccination: the venues offering Pfizer vaccine (refer to the left table) ※The vaccination slots reserved only for people aged 12 to 17 at the mass vaccination venues are as follows.

Venue	Oper	ning Hours	Specified slots
Chiba Chuo Community Center 6F	Mon-Fri	18:00~21:00	60 / day
Hanamigawa Health & Welfare C .	Sat/Sun	10:00~17:00	160 / day
ICOAS Chishirodai 2F	Mon-Fri	16:00~18:30	320 / day
ICOAS CHISHIIOUAI ZI	Sat/Sun	10:30~18:30	800 / day

- (5) Reservation: April 14, 2022 (Thu.) from 8:30
 - Starting date of reservation for "family doctor slots" varies depending
 on each medical institution.
- (1) Chiba City Coronavirus Vaccine Call Center or Reservation Website: **reservations for the general public at individual medical institutions** and **reservations for mass vaccination venues** will be accepted through the call center or the reservation website shown below.
- Local medical institutions: **reservations for "family doctor reservation slots"** will be accepted by each medical institution (your family doctor). Please contact each medical institution (your family doctor) for the reservation method.

XIt will take several days after the mailing date to receive the vaccination voucher. (excluding Sat., Sun. and holidays).

< Chiba City Coronavirus Vaccine Call Center>

TEL: 0120-57-8970 (8:30-21:00 (Weekdays)

8:30-18:00 (Saturdays, Sundays and holidays)

For people with hearing or speaking difficulties: FAX 043-245-5128/E-mail cv-call@city.chiba.lg.jp

< Chiba City Coronavirus Vaccination Reservation Website> (For new reservations at mass & individual medical venues)



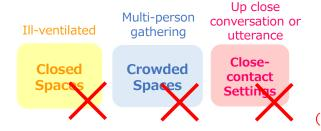
<COVID-19 Vaccine Navi> (For checking reservation status of individual medical institutions) <Chiba City Website>
(For the latest information on vaccination)

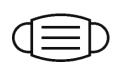
Requests from the Municipal Government to the Residents (Apr. 7)



The number of new cases and hospitalized patients are on the rise. There are more opportunities for people to travel and dine out with friends as we entered the new fiscal year. Thus, there are concerns about the rebound of infections. Please continue to relentlessly implement infection prevention measures thoroughly.

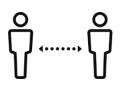
✓ Please continue to follow basic infection prevention measures while avoiding "the three C's".











Wear a mask Wa
(Non-woven mask recommended)

Wash and sanitize your hands

Ventilation

Avoid close-contact settings

- Please refrain from going to places where infection risk is high such as crowded places.
- If you are elderly or have chronic diseases, please make efforts to reduce risks for infection, such as only meet in person with a few familiar people.
- When you dine out, please enjoy a meal with the number of people that can ensure social distancing, with up to four per table in principle. Also, please continue to take note of the following:

Stay for a short time

Dine silent Wear a mask during conversation

Sanitize hands No heavy drinking

No loud voices No sharing

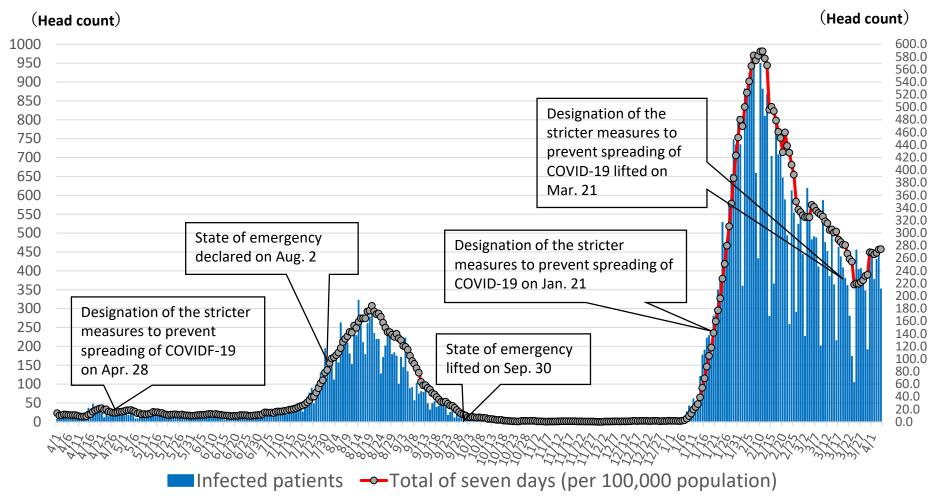
**Please use restaurants with Certified, or Confirmed status.

If you feel even just a little unwell, e.g. fever or tiredness, please refrain from going out and visit a medical institution after consulting by phone in advance.





As of Apr. 5

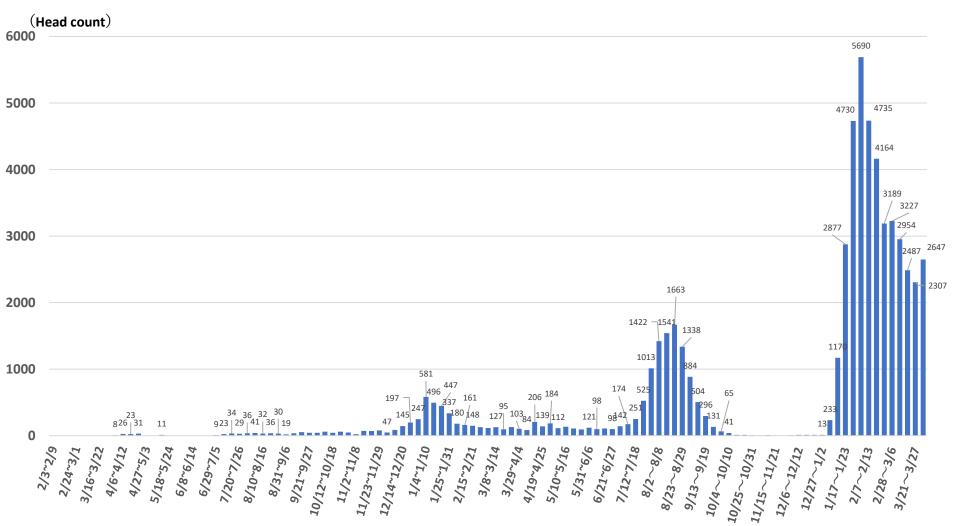


The number of infected patients is calculated by subtracting the number of patients who live outside Chiba City from the number announced by the Chiba Municipal Government.

Current Status of Newly Infected Patients in the City (Date of confirmation)



As of Apr. 3

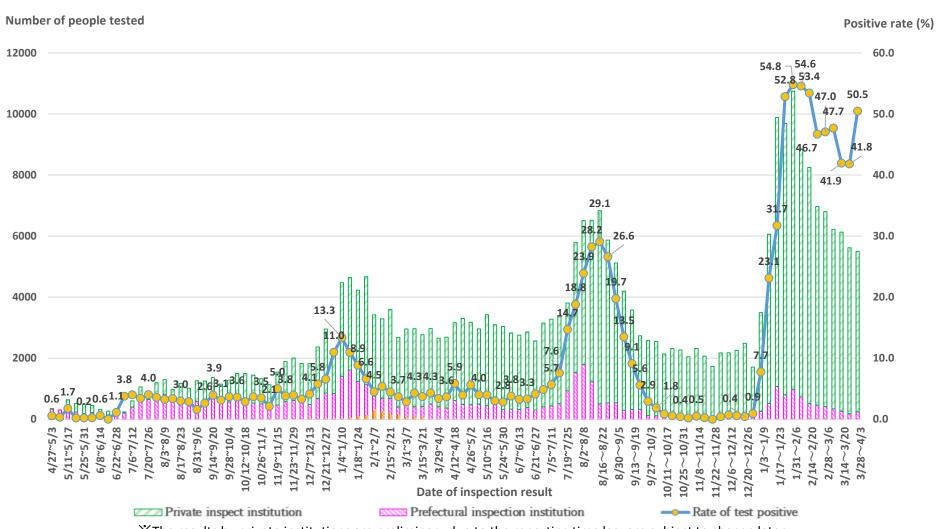


%The figures shown above are based only the head count already announced, are subject to change later.

Number of People Tested by Private / Public Institutions & Positive Rate of COVID-19



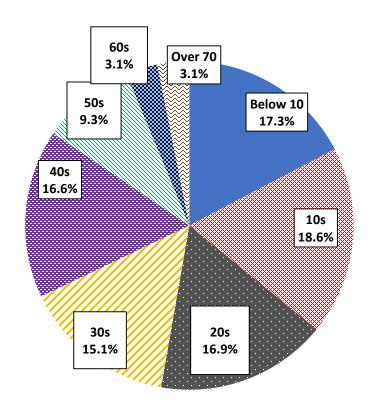
As of Apr. 3



The Breakdown of Newly Infected Patients by Age



The last two weeks (Mar. 21-Apr. 3, 2022)



During the past two weeks, the number of infections among the people aged 10 to 19 is noticeable.

Reference: Total period (Jan. 31, 2020-Apr. 3, 2022)

